

Catalog #:

Project:

Type: Date:

Notes:

1" acrobat LED Downlight

Remodel Housing

Round or Square / Trimmed or Trimless



Wattage	ССТ	Delivered Lumens	Efficacy
10W	3000K	781lm	78lpw
15W	3000K	1163lm	78lpw

Lumens will vary depending on CCT, optic & lens option

Description

- Acrobat downlight delivers over 1150lm through a 1" aperture with four optical distributions. Delivered lumens are maintained in different ceiling thicknesses.
- No above ceiling access required except for certain specified driver configurations

Field Replaceable LED Light Engine

- 10W or 15W LED with 2 SDCM binning
- 2700K, 3000K, 3500K or 4000K at 90 CRI
- Field replaceable optics available in spot, narrow flood, flood or wide flood
- 50,000 hours at 70% lumen maintenance (L70)

Field Replaceable Dimming Driver

- Power factor > 0.9, 50/60Hz
- Multiple dimming drivers available
- Complies with IEEEC62.41 surge protection

Housing

Non-IC rated housing must be kept a minimum of 3" from insulation. 18 gauge galvanized steel housing and junction box with (3) 1/2" trade size knockouts. Includes (2) steel compression clips for installation below the ceiling. Max. ambient temperature: 104°F (40°C)

Ceiling Thickness

- . Accommodates ceiling thickness from 1/2" to 2"
- · Delivered lumens are maintained through entire range

Trim Style

- Round spun aluminum trim with anodized finishes, consult factory for custom finishes
- Square die-cast aluminum trim with powder coat finishes, consult factory for custom finishes
- · Trimless mud plate option available

Accessories

Accommodates (2) accessories, a media holder is required. Accessories are not compatible when used with lensed trim.

Emergency

Remote inverter operates for 90 minutes with remote test switch available, requires above ceiling access.

Listing/Warranty

- · Patent pending
- Five (5) year limited warranty
- UL listed to US and Canadian standards for damp locations
- UL listed to US and Canadian standards for wet locations when used with lens





Housing Order Matrix (Example: A1-RM10S-RWH00)

Installation Type	Wattage	Driver		Aperti	ure	Flange F	inish	Rev
A1-RM (Non-IC)	10 (10W) 15 (15W)	S ^{1,2} SR1 ¹	(ERP, Universal Dim, Triac/ELV/0-10V 1% 120-277V) (Remote ERP, Universal Dim, Triac/ELV/0-10V 1% 120-277V)		(Round) (Square)	WH BL SA BZ TL	(White) (Black) (Satin Aluminum) (Bronze) (Trimless)	00

- 1. Forward and reverse phase dimming at 120V only
- 2. Driver is accessible from below ceiling

Trim Order Matrix (Example: A1-1RWH2730-NL-00)

Trim	Aperture	Reflector Finish	CCT / CRI	Optic	Lens Type	Rev
A1-1	R (Round) S (Square)	WH (White) CA² (Clear Alzak) BL (Black) SA (Satin Aluminum) BZ (Bronze)	27 (2700K / 90 CRI) 30 (3000K / 90 CRI) 35 (3500K / 90 CRI) 40 (4000K / 90 CRI)	30 (Narrow Flood) 50 (Flood)	-NL (No Lens - damp location) -FR (Frosted - wet location) -MP (Solite - wet location) -CL (Clear - wet location)	-00

2. Available in round aperture only

Accessories (Note: Media holder required)

A2-MHLDR	(Media Holder- required)
A2-HEX	(Hex Louver)
A2-FR	(Frosted Lens)
A2-MP	(Solite Lens)
A2-CL	(Clear Lens)
A2-LS	(Linear Spread Lens)
ABAT-RGNPLT-RND	(Round Rough-in Plate)
ABAT-RGNPLT-RND10	(Round Rough-in Plate, 10pcs)
ABAT-RGNPLT-RND5	(Round Rough-in Plate, 5pcs)
ABAT-RGNPLT-SQ	(Square Rough-in Plate)
ABAT-RGNPLT-SQ10	(Square Rough-in Plate, 10pcs)
ABAT-RGNPLT-SQ5	(Square Rough-in Plate, 5pcs)

Optics

A1-10-OPTIC (10° Spot) A1-30-OPTIC (30° Narrow Flood) A1-50-OPTIC (50° Flood) A1-80-OPTIC (80° Wide Flood)

Emergency

EM-1000 (25W LED Remote Inverter)
EM-1002 (10W LED Remote Emergency Driver)
EM-1003 (35W LED Remote Inverter)
EM-1004 (50W LED Remote Inverter)

Spec-00055 Revised 10/21/2022



1" acrobat LED Downlight

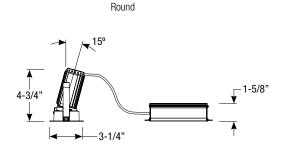
Remodel Housing

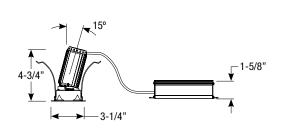
Round or Square / Trimmed or Trimless

Catalog #: Type:
Project: Date:

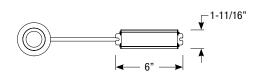
Notes:

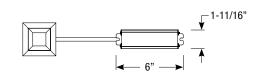
Housing Dimensions





Square





Ceiling Cut-out: 2-1/2" Ø

Ceiling Cut-out: 2-1/2" x 2-1/2"

Trim Dimensions

